

TEL:4006-871-227 Web:www.ybio.net Email:shybio@126.com

YBA217Mu01 50µg

#### Recombinant Alpha-1-Microglobulin/Bikunin Precursor (a1M)

### **Organism Species: Mus musculus (Mouse)**

Instruction manual

FOR IN VITRO USE AND RESEARCH USE ONLY NOT FOR USE IN CLINICAL DIAGNOSTIC PROCEDURES

11th Edition (Revised in May, 2016)

## [PROPERTIES]

Source: Prokaryotic expression. Host: E. coli Residues: Arg18~Ala202 **Tags:** N-terminal His-Tag Tissue Specificity: Liver. Subcellular Location: Secreted. **Purity:** >95% Traits: Freeze-dried powder Buffer formulation: 20mM Tris, 150mM NaCl, pH8.0, containing 1mM EDTA, 1mM DTT, 0.01% sarcosyl, 5% Trehalose and Proclin300. Original Concentration: 200ug/mL Applications: SDS-PAGE; WB; ELISA; IP; CoIP; ReporterAssays; Purification; Amine Reactive Labeling. (May be suitable for use in other assays to be determined by the end user.) Predicted isoelectric point: 8.0 Predicted Molecular Mass: 22.3kDa Accurate Molecular Mass: 24kDa as determined by SDS-PAGE reducing conditions. [<u>USAGE</u>]

# Reconstitute in 20mM Tris, 150mM NaCl (pH8.0) to a concentration of 0.1-1.0 mg/mL. Do not vortex.



TEL:4006-871-227 Web:www.ybio.net

Email:shybio@126.com

## [ STORAGE AND STABILITY ]

Storage: Avoid repeated freeze/thaw cycles.

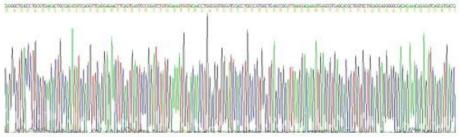
Store at 2-8°C for one month.

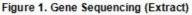
Aliquot and store at -80°C for 12 months.

**Stability Test:** The thermal stability is described by the loss rate. The loss rate was determined by accelerated thermal degradation test, that is, incubate the protein at 37°C for 48h, and no obvious degradation and precipitation were observed. The loss rate is less than 5% within the expiration date under appropriate storage condition.

# [<u>SEQUENCE</u>]

## [IDENTIFICATION]







TEL:4006-871-227 Web:www.ybio.net Email:shvbio@126.

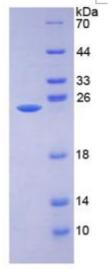


Figure 2. SDS-PAGE